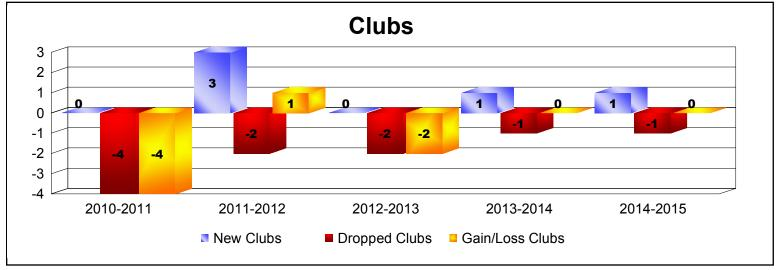
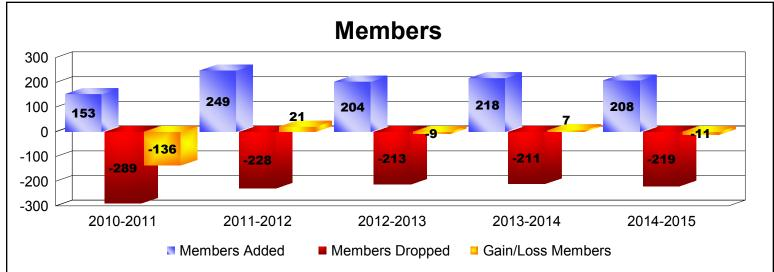
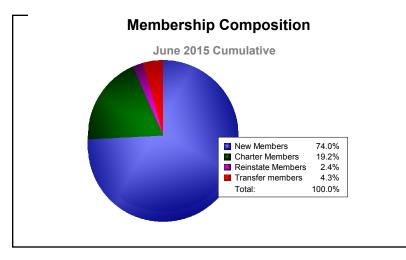
District 4 C4

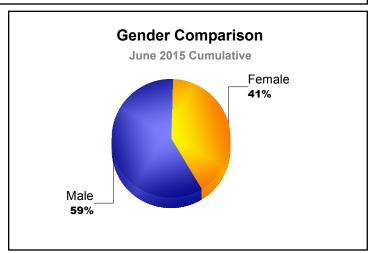
As of June 2015 Cumulative

Year	New Clubs	Dropped Clubs	Gain/ Loss Clubs	New Members	Charter Members	Reinstate Members	Transfer Members	Total Member Added	Total Members Dropped	Gain/ Loss Members
2010-2011	0	-4	-4	129	0	13	11	153	-289	-136
2011-2012	3	-2	1	135	94	16	4	249	-228	21
2012-2013	0	-2	-2	187	12	0	5	204	-213	-9
2013-2014	1	-1	0	140	45	12	21	218	-211	7
2014-2015	1	-1	0	154	40	5	9	208	-219	-11
Average	1	-2	-1	149	38	9	10	206	-232	-26









MBR0065 Page 1 of 1 7/23/2015 9:07:16AM